

RIOT GLASS, INC. MIAMI-DADE TEST REPORT

SCOPE OF WORK

TAS 201, TAS 202, AND TAS 203 TESTING ON AP-25 SURFACE MOUNT, PROTECTIVE SYSTEM

REPORT NUMBER

L4170.01-303-18

TEST DATE(S)

01/22/21 - 02/27/21

ISSUE DATE

03/05/21

RECORD RETENTION END DATE

02/27/31

MIAMI-DADE COUNTY NOTIFICATION NO.

ATI LA21001

LABORATORY CERTIFICATION NO.

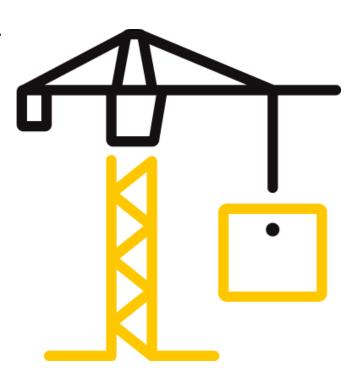
20-0831.07

PAGES

17

DOCUMENT CONTROL NUMBER

ATI 00651 (07/24/17) RT-R-AMER-Test-2816 © 2017 INTERTEK





Telephone: 949-460-9600 Facsimile: 717-764-4129 www.intertek.com/building

TEST REPORT FOR RIOT GLASS, INC.

Report No.: L4170.01-303-18

Date: 03/04/21

REPORT ISSUED TO

RIOT GLASS, INC. 17941 Brookshire Lane Huntington Beach, California 92647

SECTION 1

SCOPE

Intertek Building & Construction (B&C) was contracted by Riot Glass, Inc. to perform TAS 201, TAS 202, and TAS 203 testing in accordance with Miami-Dade County requirements on their AP-25 Surface Mount, Protective System. Results obtained are tested values and were secured by using the designated test method(s). Testing was conducted at the Intertek B&C test facility in Lake Forest, California. This report does not constitute certification of this product nor an opinion or endorsement by this laboratory.

SECTION 2

SUMMARY OF TEST RESULTS

The specimen(s) tested met the performance requirements set forth in the protocols.

Product Type: Protective System **Series/Model:** AP-25 Surface Mount

SPEC.	TEST PROTOCOL	DESIGN PRESSURE
1	TAS 202	+40 / -40 psf
1	TAS 201/203 (Large Missile)	+40 / -40 psf

For INTERTEK B&C:

COMPLETED BY: Aaron Baker
TITLE: Technician Team Lead

SIGNATURE:
DATE: 03/05/21
jsh:ab

REVIEWED BY: Tyler Westerling, P.E.
Operations Manager

SIGNATURE: 03/05/21
DATE: 03/05/21

is report is for the exclusive use of Intertek's Client and is provided pursuant

This report is for the exclusive use of Intertek's Client and is provided pursuant to the agreement between Intertek and its Client. Intertek's responsibility and liability are limited to the terms and conditions of the agreement. Intertek assumes no liability to any party, other than to the Client in accordance with the agreement, for any loss, expense or damage occasioned by the use of this report. Only the Client is authorized to permit copying or distribution of this report and then only in its entirety. Any use of the Intertek name or one of its marks for the sale or advertisement of the tested material, product or service must first be approved in writing by Intertek. The observations and test results in this report are relevant only to the sample(s) tested. This report by itself does not imply that the material, product, or service is or has ever been under an Intertek certification program.

Version: 07/24/17 Page 2 of 17 RT-R-AMER-Test-2816



Telephone: 949-460-9600 Facsimile: 717-764-4129 www.intertek.com/building

TEST REPORT FOR RIOT GLASS, INC.

Report No.: L4170.01-303-18

Date: 03/04/21

SECTION 3

TEST METHOD(S)

The specimens were evaluated in accordance with the following:

TAS 201-94, Impact Test Procedures

TAS 203-94, Criteria for Testing Products Subject to Cyclic Wind Pressure Loading

SECTION 4

MATERIAL SOURCE/INSTALLATION

Test specimen was provided by the client. Representative samples of the test specimen(s) will be retained by Intertek B&C for a minimum of ten years from the test completion date.

Then specimen was installed into a Spruce-Pine-Fir wood test buck. The rough opening allowed for a 1/4" shim space. The exterior perimeter of the door was sealed with sealant. Installation of the tested product was performed by the client.

LOCATION	ANCHOR DESCRIPTION	ANCHOR LOCATION
Through head	2" lag screw	Through head per installation
and sill	2 lag sciew	instructions.

SECTION 5

EQUIPMENT

Cannon: Constructed from steel piping utilizing compressed air to propel the missile

Missile: 2x4 Southern Pine

Timing Device: Electronic beam type

Cycling Mechanism: Computer controlled centrifugal blower with electronic pressure measuring

device

Deflection Measuring Device: Linear transducers

Version: 07/24/17 Page 3 of 17 RT-R-AMER-Test-2816



Telephone: 949-460-9600 Facsimile: 717-764-4129 www.intertek.com/building

TEST REPORT FOR RIOT GLASS, INC.

Report No.: L4170.01-303-18

Date: 03/04/21

SECTION 6

LIST OF OFFICIAL OBSERVERS

NAME	COMPANY
Brad Campbell	Riot Glass, Inc.
Aaron Baker	Intertek B&C
Jarod Hardman	Intertek B&C

SECTION 7

TEST SPECIMEN DESCRIPTION

Product Type: Protective System **Series/Model**: AP-25 Surface Mount

Product Size(s):

OVERALL AREA:	WIDTH		HEIGHT		
5.8 m ² (62.5 ft ²)	millimeters	inches	millimeters	inches	
Storefront Size	1876	73-7/8	3096	121-7/8	
Panel Size	1829	72	3048	120	

Frame Construction:

FRAME MEMBER	MATERIAL	DESCRIPTION
Head and sill	Aluminum	Base extrusion, Part No. OPG1578, see attached Drawings Section 12.
Head and Sill	Aluminum	Cover cap, Part No. OPG5001, press fit onto base extrusion, see attached Drawings Section 12.
Jambs	Aluminum	Base extrusion, Part No. OPG1510, see attached Drawings Section 12.
Head, sill, and jambs	Aluminum	Pressure bar, Part No. OPG1979, secured to base extrusion with part nos. OPG1986IP/OPG2057HS, see attached Drawings Section 12.

Version: 07/24/17 Page 4 of 17 RT-R-AMER-Test-2816



Telephone: 949-460-9600 Facsimile: 717-764-4129 www.intertek.com/building

TEST REPORT FOR RIOT GLASS, INC.

Report No.: L4170.01-303-18

Date: 03/04/21

Frame Construction: (Continued)

FRAME MEMBER	MATERIAL	DESCRIPTION
Head, sill, and jambs	Aluminum	Glass stop, Part No. OPG1989, press fit into base extrusion, see attached Drawings Section 12.
Head, sill, and jambs	Aluminum	Cap, Part No. OPG1912, press fit over pressure bar, see attached Drawings Section 12.
	JOINERY TYPE	DETAIL
All Corners	Flush	Secured at corners with four #12 x 12 FHSMS fasteners and corner angle, see attached Drawings Section 12.

Note 1: Base curtain wall assembly consisted of non-impact rated system to confirm performance and compliance of tested AP-25 system for protection.

Protective System Construction:

. rotestire system so	rotective system construction.					
FRAMR MEMBER	PART #	MATERIAL	DESCRIPTION			
Wedge	A-09902	Aluminum	Secured to face of AP-25 system with supplied self-tapping tamper resistant screws 6" on center and 2" from end spacing, see attached Drawings Section 12.			
Сар	A-09005	Aluminum	0.040" extrusion, press fit over wedge, see attached Drawings Section 12.			
	JOINERY TY	PE	DETAIL			
All Corners	Flush		Dry fit corners			

Reinforcement: No reinforcement was utilized.

Weatherstripping: No weatherstripping was utilized.

Glazing: No conclusions of any kind regarding the adequacy or inadequacy of the glass in any glazed test specimen(s) can be made.

GLASS TYPE	GLAZING	GLAZING METHOD
Monolithic	1/4" Clear Tempered	Exterior set, dry fit with pressure bar and gasket (Part No. OPG1985), see attached Drawings Section 12.

Version: 07/24/17 Page 5 of 17 RT-R-AMER-Test-2816



Telephone: 949-460-9600 Facsimile: 717-764-4129 www.intertek.com/building

TEST REPORT FOR RIOT GLASS, INC.

Report No.: L4170.01-303-18

Date: 03/04/21

PROTECTIVE SYSTEM	GLAZING	GLAZING METHOD
Armorplast 25 (AP-25)	1/4" Clear Polycarbonate	Dry fit with wedge and cover cap.

LOCATION	QUANTITY	DAYLIGHT OPENING		GLASS BITE
		millimeters inches		
Fixed light	1	1762 x 2981	69-3/8 x 117-3/8	1-5/16"

Drainage: No drainage was utilized.

Hardware: No hardware was utilized.

Screen Construction: No screen was utilized.

Version: 07/24/17 Page 6 of 17 RT-R-AMER-Test-2816



Telephone: 949-460-9600 Facsimile: 717-764-4129 www.intertek.com/building

TEST REPORT FOR RIOT GLASS, INC.

Report No.: L4170.01-303-18

Date: 03/04/21

SECTION 8

TEST RESULTS

Protocol TAS 201-94, Large Missile Impact Procedures

Test Date(s): 01/22/21 through 02/27/21

The temperature during testing was 21°C (70°F). The results are tabulated as follows:

Test Specimen #1

IMPACT#	MISSILE WEIGHT (lbs.)	MISSILE LENGTH (in.)	MISSILE VELOCITY (ft./sec.)
1	9.5	96	50.0
2	9.5	96	50.0

Note 2: See Sketch #1 for impact locations.

Protocol TAS 203-94, Cyclic Wind Pressure Loading

Test Date(s): 01/22/21 through 02/27/21

The temperature during testing was 21°C (70°F). The results are tabulated as follows:

Test Specimen #1: Cyclic Test Spectrum and Average Cycle Time per TAS 203

DESIGN PRESSURE	STAGE			
+40.0 / -40.0 psf	1	2	3	4
POSITIVE PRESSURE RANGE (psf)	8.0 – 20.0	0 – 24.0	20.0 – 32.0	12.0 – 40.0
AVERAGE CYCLE TIME (sec.)	4.57	4.97	4.35	4.23
NUMBER OF CYCLES	3500	300	600	100
	5	6	7	8
NEGATIVE PRESSURE RANGE (psf)	12.0 – 40.0	20.0 – 32.0	0 – 24.0	8.0 – 20.0
AVERAGE CYCLE TIME (sec.)	4.72	4.69	4.52	4.56
NUMBER OF CYCLES	50	1050	50	3350

Version: 07/24/17 Page 7 of 17 RT-R-AMER-Test-2816



Telephone: 949-460-9600 Facsimile: 717-764-4129 www.intertek.com/building

TEST REPORT FOR RIOT GLASS, INC.

Report No.: L4170.01-303-18

Date: 03/04/21

SECTION 9

CONCLUSIONS

The large missiles impacted each intended target. Each impact location was carefully inspected. No signs of penetration, rupture, or opening after the large missile impact test were observed; as such, each test specimen satisfies the large missile requirements of TAS 201. Upon completion of testing, specimens tested for TAS 201-94 met the requirements of Section 1626 of the Florida Building Code, Building.

AND

No signs of failure were observed in any area of the test specimens during the cyclic load test; as such, the test specimens satisfy the cyclic load requirements of TAS 203. Upon completion of testing, specimens tested for TAS 203-94 met the requirements of Section 1626 of the Florida Building Code, Building.

Version: 07/24/17 Page 8 of 17 RT-R-AMER-Test-2816



Telephone: 949-460-9600 Facsimile: 717-764-4129 www.intertek.com/building

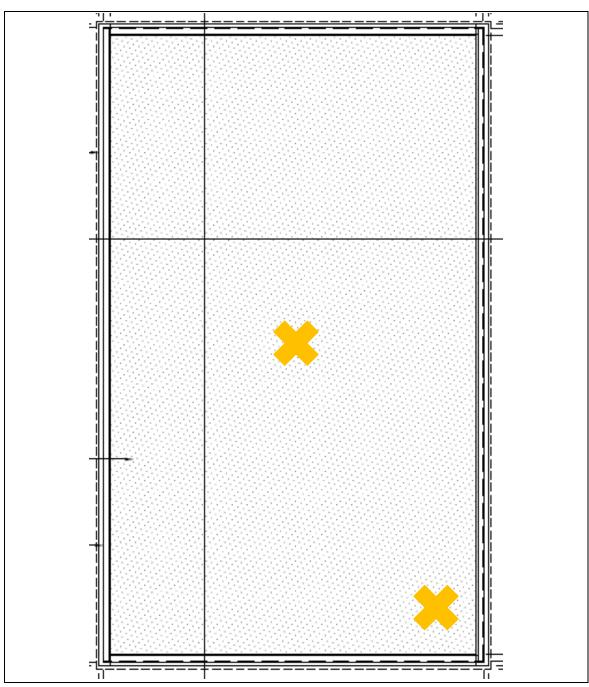
TEST REPORT FOR RIOT GLASS, INC.

Report No.: L4170.01-303-18

Date: 03/04/21

SECTION 10

SKETCH(ES)



Sketch No. 1
TAS 201 Impact Locations



Telephone: 949-460-9600 Facsimile: 717-764-4129 www.intertek.com/building

TEST REPORT FOR RIOT GLASS, INC.

Report No.: L4170.01-303-18

Date: 03/04/21

SECTION 11

PHOTOGRAPHS



Photo No. 1
Test specimen from exterior



Photo No. 2
Detail photo of corner of AP-25 Installed



Telephone: 949-460-9600 Facsimile: 717-764-4129 www.intertek.com/building

TEST REPORT FOR RIOT GLASS, INC.

Report No.: L4170.01-303-18

Date: 03/04/21

SECTION 12

DRAWINGS

The test specimen drawings have been reviewed by Intertek B&C and are representative of the test specimen(s) reported herein. Test specimen construction was verified by Intertek B&C per the drawings included in this report. Any deviations are documented herein or on the drawings.

Version: 07/24/17 Page 11 of 17 RT-R-AMER-Test-2816





RIOT GLASS, INC.

17941 BROOKSHIRE LANE
HUNTINGTON BEACH, CA 92647
(800) 580-2303

HURRICANE TESTING

SYSTEM(S)

RIOT GLASS AP25 FULL FRAME, 1 1/8" TALL x 1 3/16" WIDE

RIOT GLASS AP25 SURFACE MOUNT, 1 3/16" TALL x 1/2" WIDE

SYSTEM CAN BE BACK GLAZED OR OVER GLAZED ONTO EXISTING WINDOWS FOR FORCED ENTRY PREVENTION, HURRICANE AND OTHER WINDSTORM PROTECTION.

FINISH(ES)

FRAME FINISH

ALUMINUM

- AVAILABE FINISHES:
- MILL FINISHCLEAR ANODIZED
- BRONZE ANODIZED
- CUSTOM POWDER COAT OR PAINT

GLAZING SCHEDULE

RIOT GLASS™ ARMORPLAST™ 25 (AP25) ¼" ACCESS DENIAL PANEL

MAX PANEL SIZE: 72" x 120"

COVER SHEET & INDEX

ALL AP25 PANELS ARE AR1 COATED (80 MICRON THICK UV AND ABRASION RESISTANT ON ONE SIDE) UNLESS OTHERWISE NOTED.

AR1 COATING IS ON THE SIDE EXPOSED TO ANY WEATHER OR ABRASION. THE UNEXPOSED SIDE IS NOT COATED.

DRAWING INDEX

0.00	00 (2.1.0).22 (3.1.02).
0.01	PARTS LIST
2.01	STOREFRONT FRAMING ELEVATION
2.02	CURTAINWALL FRAMING ELEVATION (FULL FRAME)

DRAWING INDEX (CONT.)			
5.01	STOREFRONT HEAD AND SILL DETAILS (FULL FRAME)		
5.02	CURTAINWALL HEAD AND SILL DETAILS (FULL FRAME)		
6.01	STOREFRONT JAMB DETAILS (FULL FRAME)		
6.02	CURTAINWALL JAMB DETAILS (FULL FRAME)		

STRUCTURAL ENGINEER OF RECORD'S APPROVAL STRUCTURAL ENGINEER'S APPROVAL GENERAL CONTRACTOR'S APPROVAL REVISIONS RIOT GLASS, INC. 17941 BROOKSHIRE LANE HUNTINGTON BBOCH, CA 92647 (800) 580 - 2303		
STRUCTURAL ENGINEER'S APPROVAL GENERAL CONTRACTOR'S APPROVAL REVISIONS A SF DIMENSIONS CHANGED TO 1.75"x4.00" TGM A HUNTINGTON BEACH, CA 92647 (800) 580 - 2303	ARCHITECT OF RECORD'S APPROV	/AL
STRUCTURAL ENGINEER'S APPROVAL GENERAL CONTRACTOR'S APPROVAL REVISIONS A SF DIMENSIONS CHANGED TO 1.75"x4.00" TGM A HUNTINGTON BEACH, CA 92647 (800) 580 - 2303		
STRUCTURAL ENGINEER'S APPROVAL GENERAL CONTRACTOR'S APPROVAL REVISIONS SF DIMENSIONS CHANGED TO 1.75"x4.00" TGM T7941 BROOKSHIRE LANE HUNTINGTON BEACH, CA 92647 (800) 580 - 2303		RD'S
REVISIONS REVISIONS SF DIMENSIONS CHANGED TO 1.75"x4.00" TGM TGM TGM TGM TGM TGM TGM TG		
REVISIONS A SF DIMENSIONS CHANGED TO 1.75"x4.00" TGM CA CA CA CA CA CA CA CA CA C	STRUCTURAL ENGINEER'S APPROV	/AL
SF DIMENSIONS CHANGED TO 1.75"x4.00" SF DIMENSIONS CHANGED TO 1.75"x4.00" RIOT GLASS RIOT GLASS, INC. 17941 BROOKSHIRE LANE HUNTINGTON BEACH, CA 92647 (800) 580 - 2303	GENERAL CONTRACTOR'S APPROV	/AL
RIOT GLASS, INC. 17941 BROOKSHIRE LANE HUNTINGTON BEACH, CA 92647 (800) 580 - 2303	REVISIONS	BY
17941 BROOKSHIRE LANE HUNTINGTON BEACH, CA 92647 (800) 580 - 2303	SF DIMENSIONS CHANGED TO 1.75"x4.00"	TGM
(800) 580 - 2303	17941 BROOKSHIRE LANE	
	HUNTINGTON BEACH, CA 92647	7

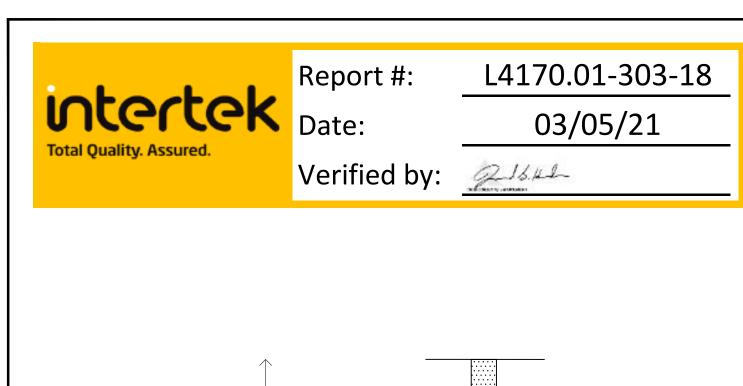
FRAMING DETAILS

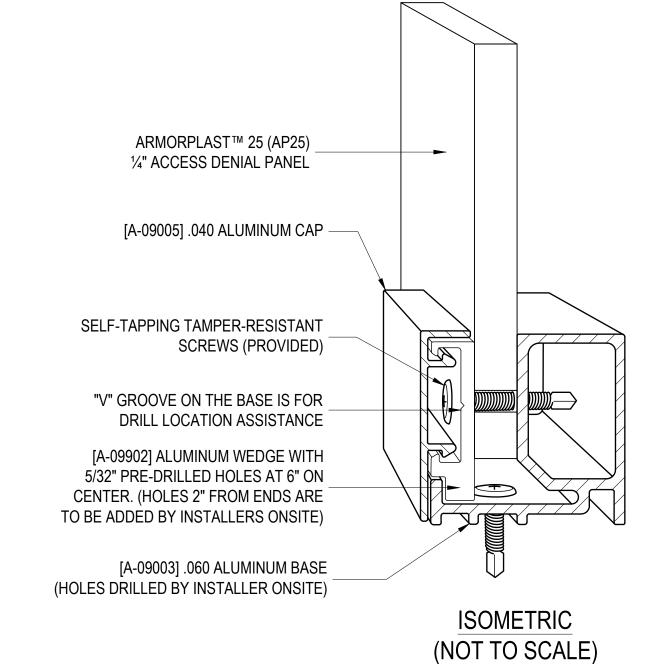
AVAILABLE IN USA & CANADA

FULL FRAME

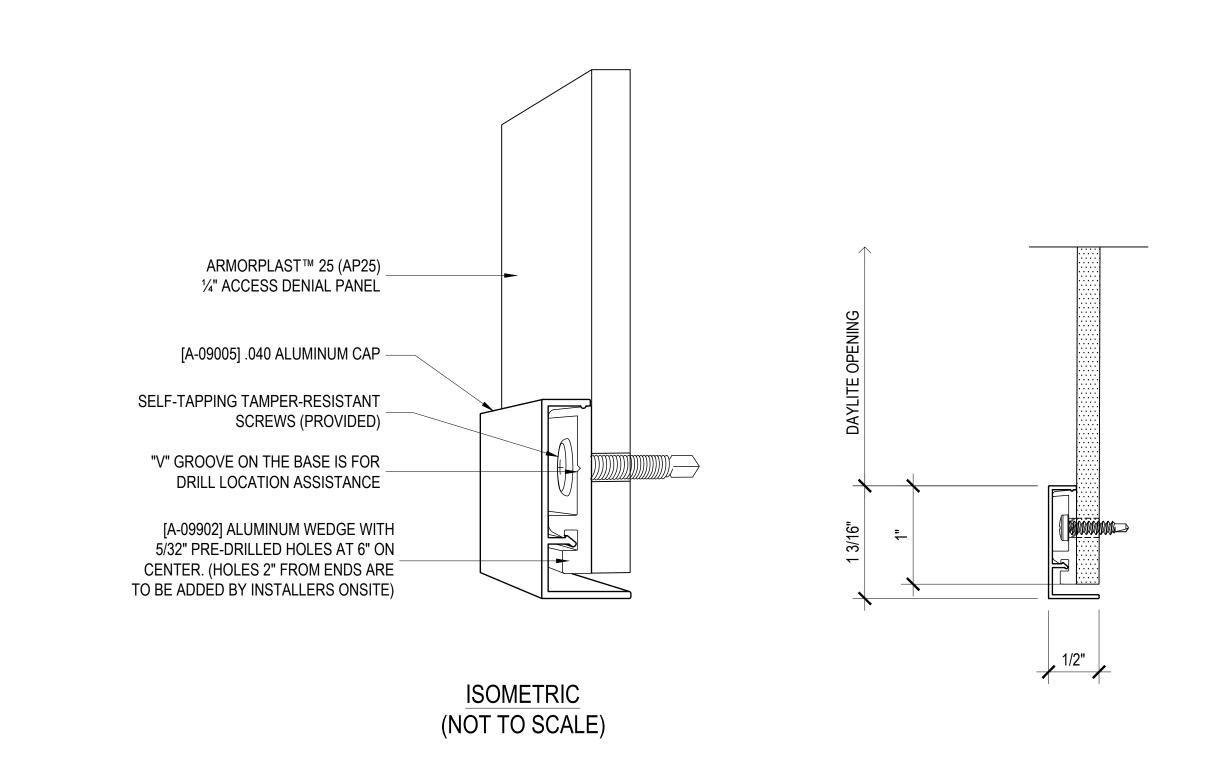
SURFACE MOUNT

DATE 1/15/2021





FULL FRAME

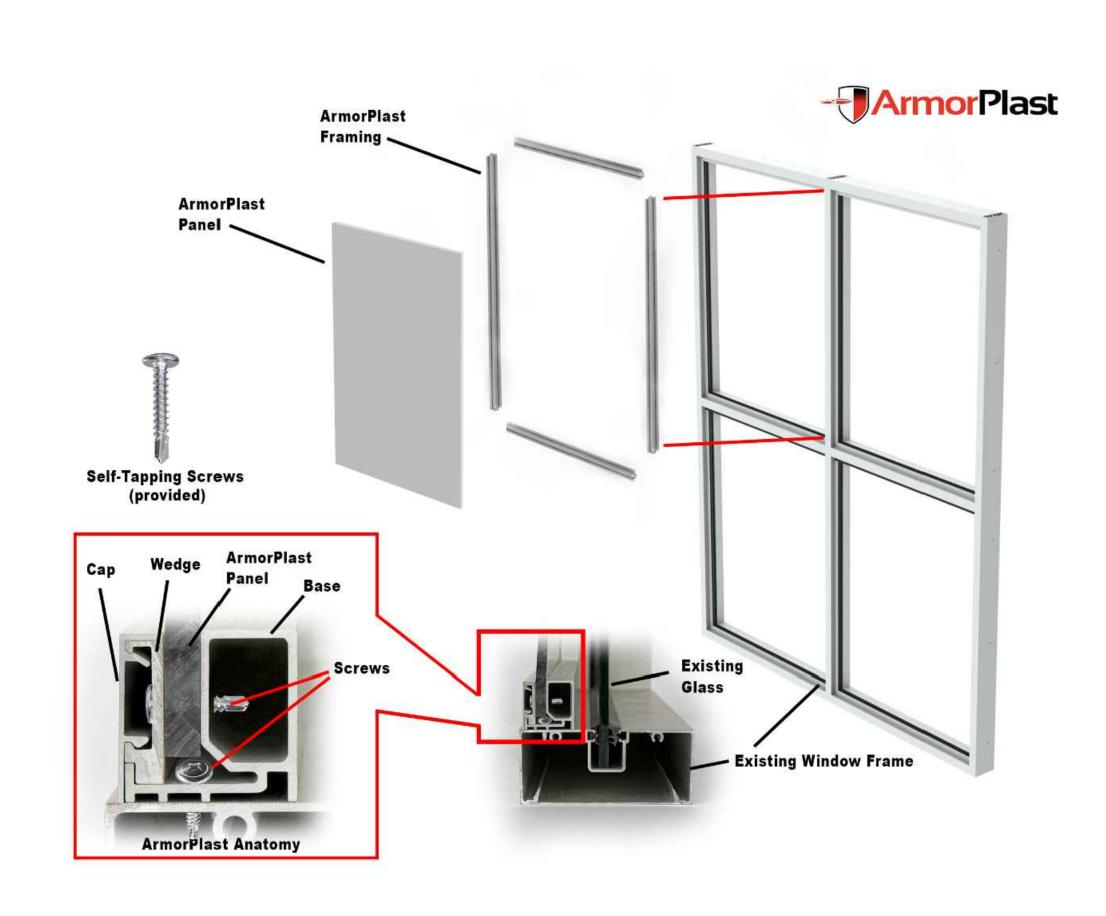



SURFACE MOUNT



1 3/16"

FULL FRAME





SURFACE MOUNT

I		œ
	ARCHITECT OF RECORD'S APPROVAL	THIS DRAWING IS NOT TO SCALE IF NOT PRINTED ON 24"x36" PAPER
	STRUCTURAL ENGINEER OF RECORD'S	
	APPROVAL	
	STRUCTURAL ENGINEER'S APPROVAL	
	GENERAL CONTRACTOR'S APPROVAL	

REVISIONS	
SF DIMENSIONS CHANGED TO 1.75"x4.00"	TGM
\triangle	

PTGLASS RIOT GLASS, INC. 17941 BROOKSHIRE LANE HUNTINGTON BEACH, CA 92647 (800) 580 - 2303

RIOT GLASS FRAMING DETAILS AVAILABLE IN USA & CANADA

FULL FRAME SURFACE MOUNT

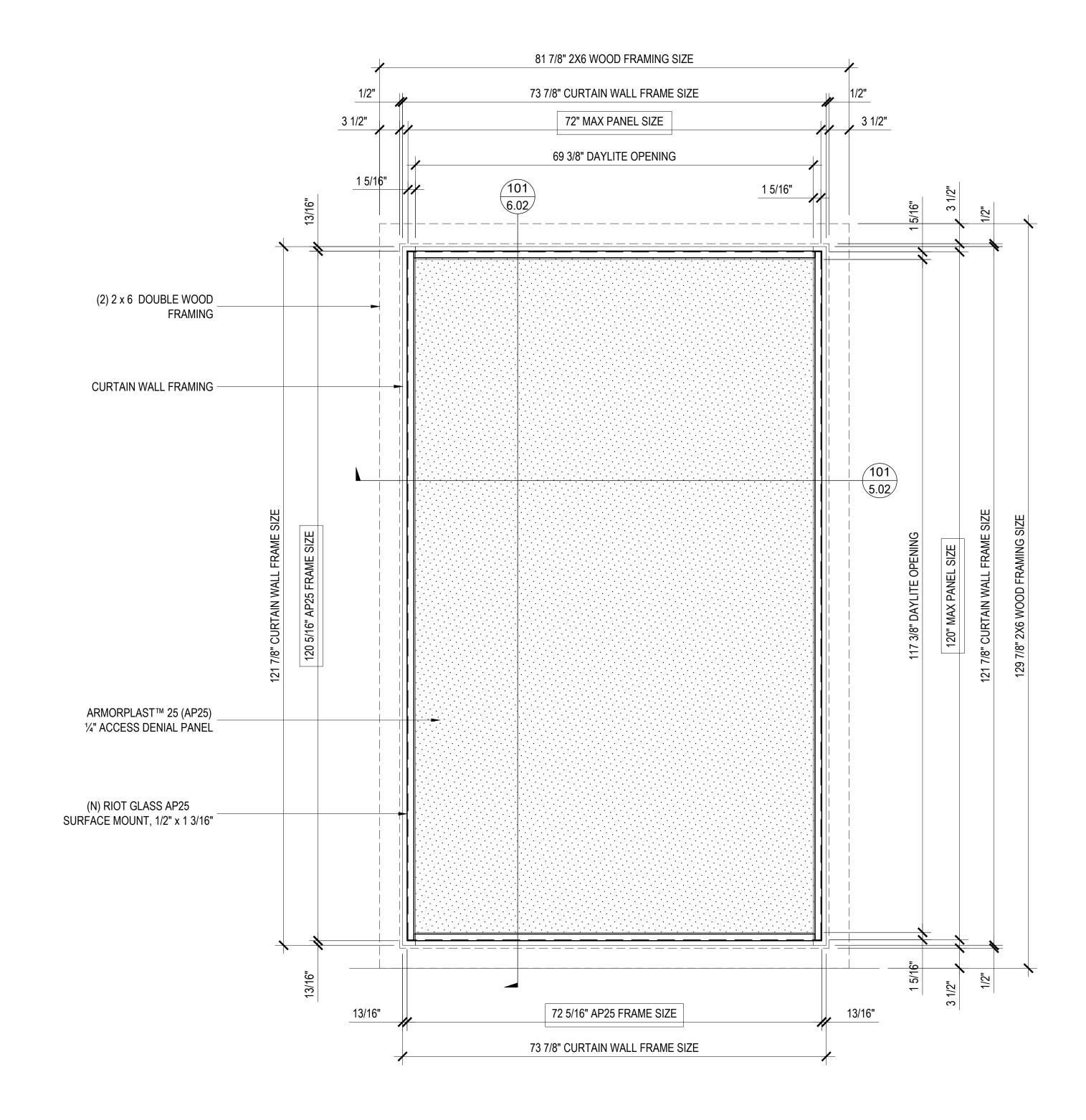
SCALE N/A

DRAWN TGM

JOB N/A

0.01





B
2 THUS


(E) CURTAIN WALL FRAMING

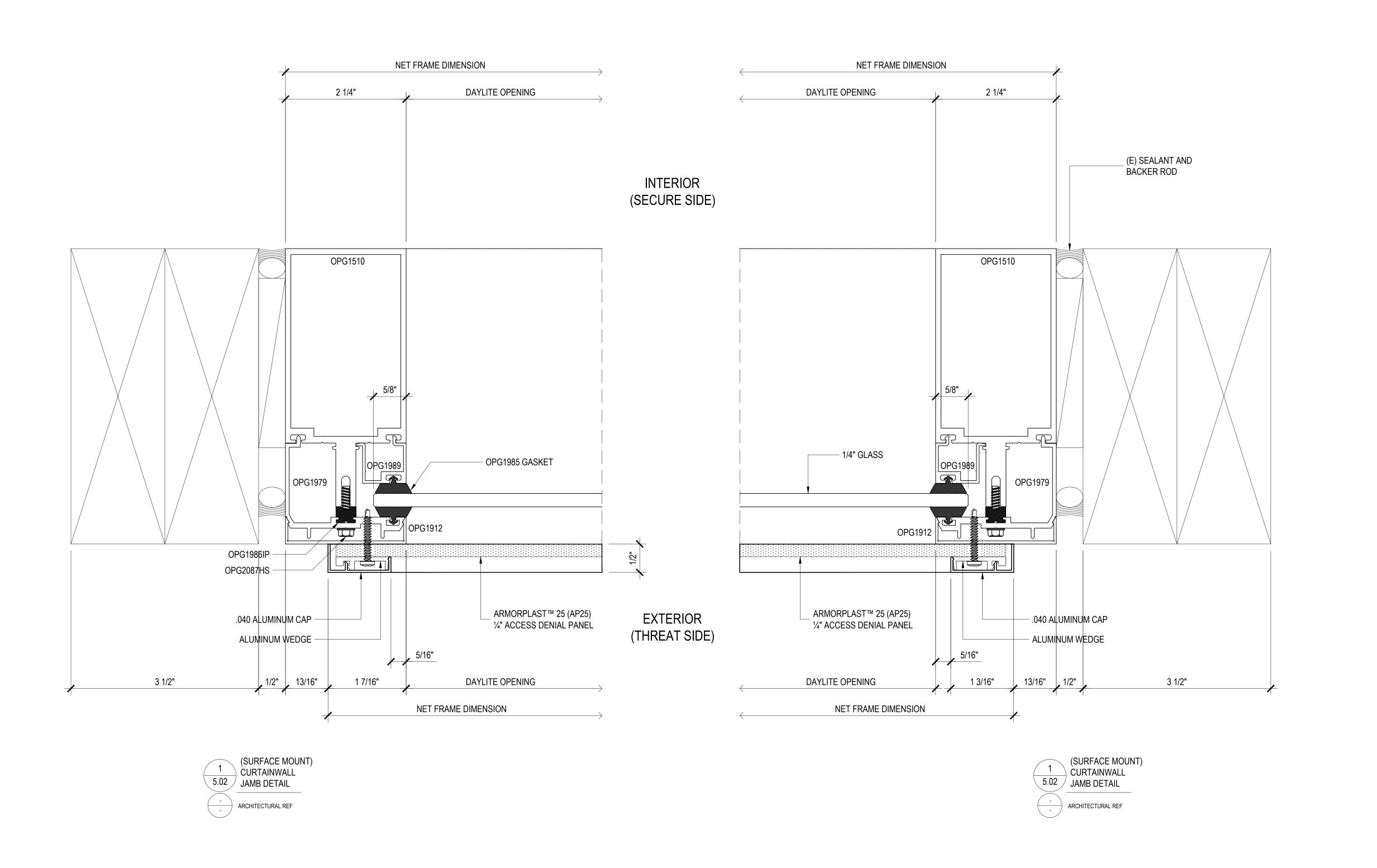
RIOT GLASS AP25 SURFACE MOUNT, 1/2" x 1 3/16"

ARMORPLAST™ 25 (AP25) ¼" ACCESS DENIAL PANEL

FINISH TO BE DETERMINED

ARCHITECT OF RECORD'S APPROVAL STRUCTURAL ENGINEER OF RECORD'S APPROVAL STRUCTURAL ENGINEER'S APPROVAL GENERAL CONTRACTOR'S APPROVAL REVISIONS SF DIMENSIONS CHANGED TO 1.75"x4.00" TGM RIOT GLASS, INC. 17941 BROOKSHIRE LANE HUNTINGTON BEACH, CA 92647 (800) 580 - 2303 **RIOT GLASS** FRAMING DETAILS AVAILABLE IN USA & CANADA **CURTAIN WALL ELEVATION** AP-25 SURFACE MOUNT DATE 1/15/2021 SCALE 1" = 1' - 0" 2.02

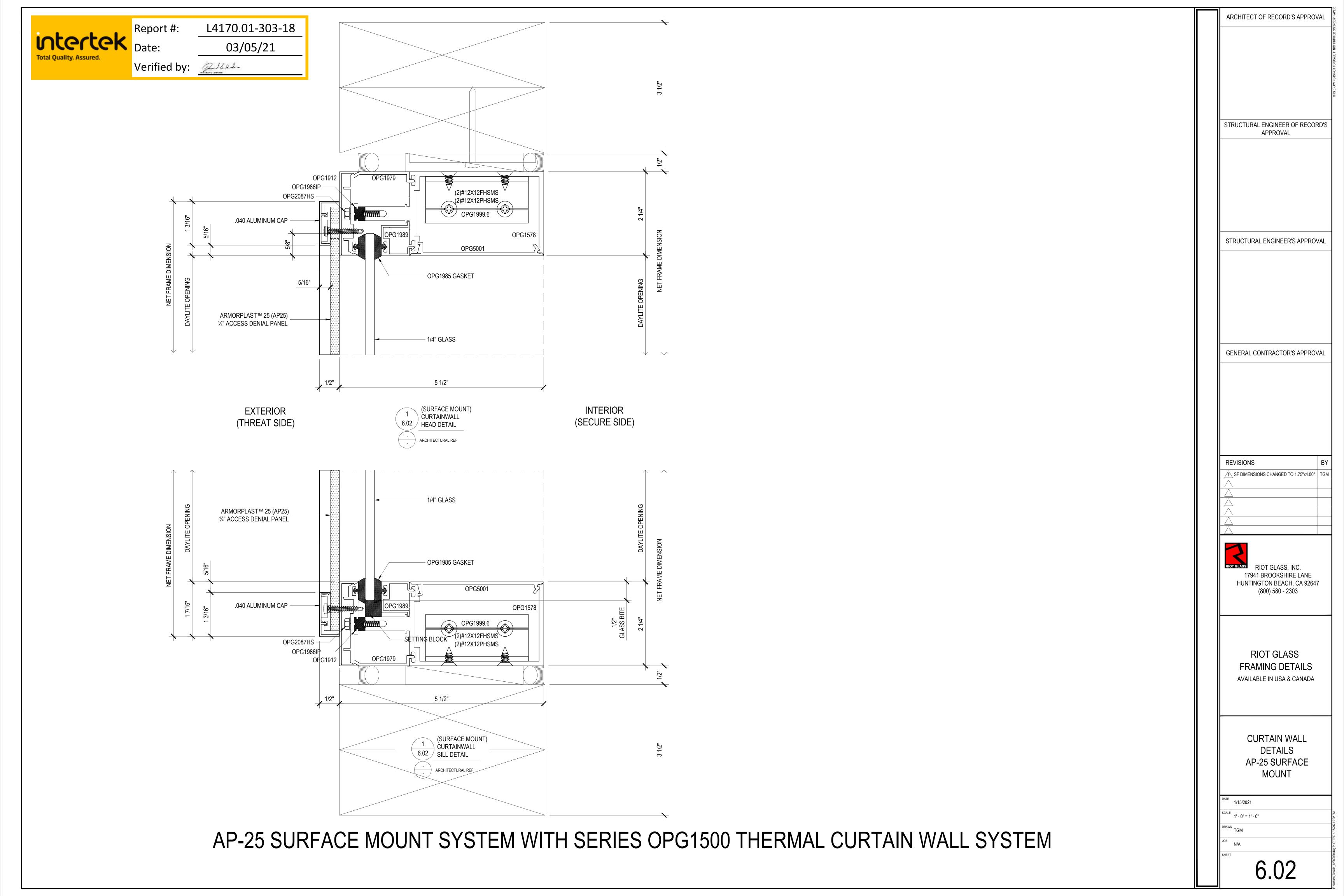




AP-25 SURFACE MOUNT SYSTEM WITH SERIES OPG1500 THERMAL CURTAIN WALL SYSTEM

STRUCTURAL ENGINEER OF RECORD'S STRUCTURAL ENGINEER'S APPROVAL GENERAL CONTRACTOR'S APPROVAL REVISIONS ∖ SF DIMENSIONS CHANGED TO 1.75"x4.00" | TGN RIOT GLASS, INC. 17941 BROOKSHIRE LANE **RIOT GLASS** FRAMING DETAILS AVAILABLE IN USA & CANADA **CURTAIN WALL DETAILS** AP-25 SURFACE MOUNT 1' - 0" = 1' - 0" 5.02

ARCHITECT OF RECORD'S APPROVAL





Telephone: 949-460-9600 Facsimile: 717-764-4129 www.intertek.com/building

TEST REPORT FOR RIOT GLASS, INC.

Report No.: L4170.01-303-18

Date: 03/04/21

SECTION 13

REVISION LOG

REVISION #	DATE	PAGES	REVISION
0	03/04/21	N/A	Original Report Issue